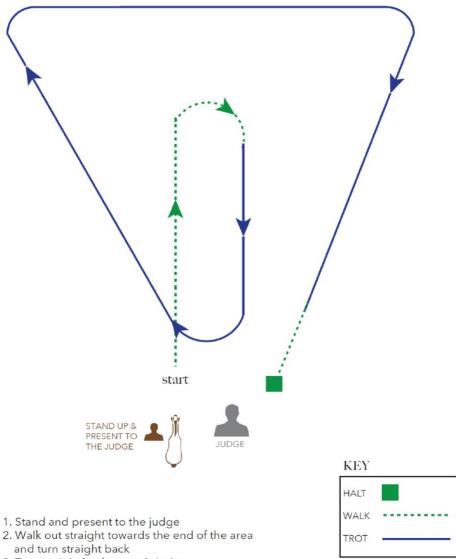


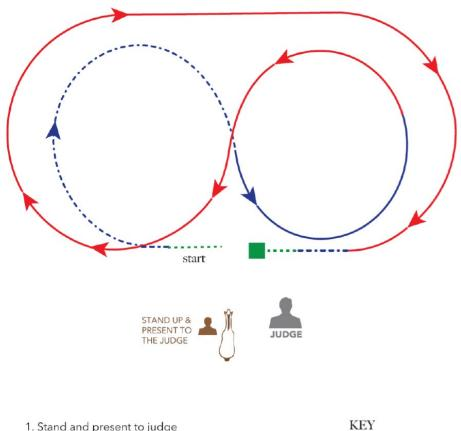
SHOW HORSE CLASSES LED PHASE



- 3. Trot straight back towards judge
- 4. Veer past judge
- 5. Strong trot along top
- 6. Trot back towards judge
- 7. Walk and then halt in front of the judge



ALL SHOW HORSE CLASSES RIDER PHASE



HALT WALK

RISING

SITTING

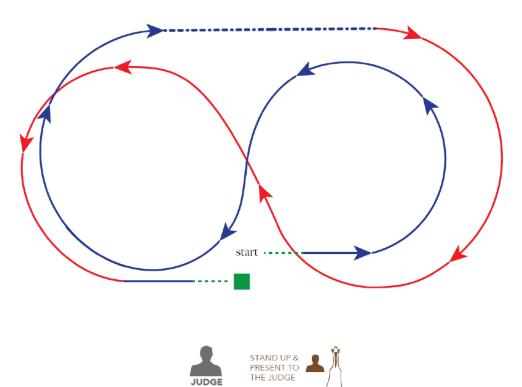
TROT

TROT CANTER

- 1. Stand and present to judge
- 2. Walk out, sit trot right ½ circle
- 3. Change direction through centre 4. Rising trot left ½ circle
- 5. Pick up left canter
- 6. Change canter lead and direction through centre
- 7. Canter right whole circle
- 8. Transition to trot, walk
- 9. Halt at judge



ALL <u>SHOW HORSE</u> CLASSES RIDDEN PHASE



- 1. Stand and present to judge
- 2. Walk out, circle left 1/2 circle in rising trot
- 3. Change direction through centre
- 4. Right circle in rising trot
- 5. Lengthen trot along side, then into canter at corner
- 6. Canter ½ circle
- 7. Simple change through centre
- 8. Canter ½ circle left
- 9. Return to trot
- 10. Walk and halt at judge

KEY
HALT
WALK
TROT
LENGTHEN TROT
CANTER